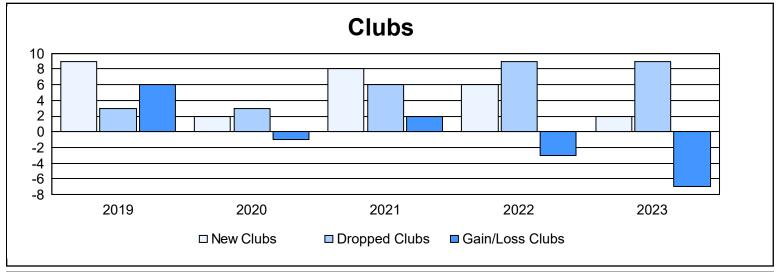
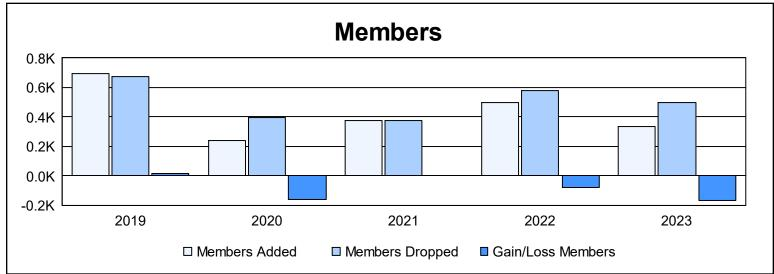
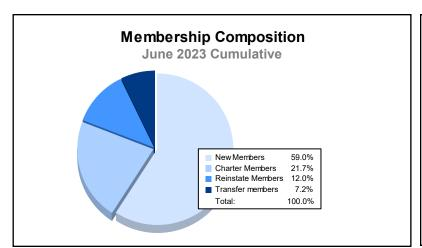
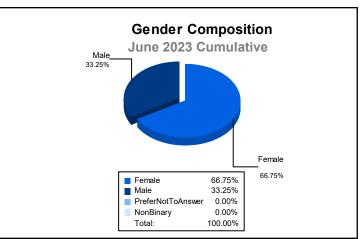
District 352 As of June 2023 Cumulative

Year	New Clubs	Dropped Clubs	Gain/ Loss Clubs	New Members	Charter Members	Reinstate Members	Transfer Members	Total Member Added	Total Members Dropped	Gain/ Loss Members
2018-2019	9	3	6	269	335	57	31	692	674	18
2019-2020	2	3	-1	131	77	18	14	240	399	-159
2020-2021	8	6	2	132	225	12	8	377	376	1
2021-2022	6	9	-3	233	236	20	12	501	582	-81
2022-2023	2	9	-7	196	72	40	24	332	500	-168
Average	5	6	-1	192	189	29	18	428	506	-78









MBR0065 Page 2 of 2 5/10/2024 0:27:53PM